Journal homepage: http://iieta.org/journals/ijdne

Effect of Heavy Fuel Combustion in a Gas Power Plant on Turbine Performance: A Review

Ahmed Nawfal Mustafa¹, Obed Majeed Ali^{2*}, Omar Rafae Alomar³

¹ Kirkuk Technical College, Northern Technical University, Kirkuk 36001, Iraq

² Renewable Energy Research Unit, Northern Technical University, Kirkuk 36001, Iraq

³Engineering Technical College of Mosul, Northern Technical University, Mosul 41002, Iraq

Corresponding Author Email: obedmajeed@gmail.com

https://doi.org/10.18280/ijdne.170113	ABSTRACT		
Received: 16 December 2021 Accepted: 18 January 2022	The current review focuses on the utilization of heavy fuel in operating gas turbine and their effect on the power plant performance. The literature survey includes a comparison		
<i>Keywords:</i> <i>heavy fuel, gas turbine, combustion, emission</i>	of the different studies to reveal the effect of the fuel property on the combustion efficiency and fuel consumption. the most important of which is the generation of electric power by heavy fuels in power stations that use turbines. Gas turbine is becoming increasingly widespread in electric power generation and other branches of industry. It is known that the thermal efficiency of an open gas turbine cycle varies according to the type of fuel used in the plant. Gas turbines are particularly suitable for fuels with materials		
	that have physical and chemical properties that help in continuous combustion and therefore the ease inherent in Fuel injection and mixture preparation.		

1. INTRODUCTION

The metal materials that make up the machines are exposed to various problems that they face during use over time, as the metal pieces that make up the electrical plant are exposed to the corrosion process as a result of the use of heavy fuel in them, which results in impurities that break the edges of the turbines that generate electricity [1]. The degree of corrosion of metal depends on several factors, including (the properties of the metal surface, temperature, chemical composition. There are many types of corrosion, including the corrosion that occurs at high temperatures and is called hot corrosion. High Corrosion Temperature High (Which occurs in the presence of pollutants instead of oxygen, which is similar in its work to the phenomenon of oxidation, it occurs in gas turbines, including power plant turbines, and the main reason for its occurrence is that the used fuel contains many polluting elements (vanadium, sodium, sulfur), which when heavy fuel burns lead to the formation of deposits that turn over time to ash, causing corrosion of metal pieces and reducing her age [1, 2]. Sodium, sulfur and vanadium are among the most important pollutants that result from fuel, which is in a volatile form at the start of the combustion process that occurs on the surfaces of turbines and boilers opposite the flame the most important of which is Sodium Vanadal Vanadate (Na2O.V2O5.5V2O5) Which is formed in the form of deposits on the body of the turbine [3, 4].

One of the ways to resist corrosion is to use alloys that resist the corrosion process, especially hot ones, that remove vanadium and sulfur from the fuel before burning it [5, 6]. The removal sediment process is carried out by adding capable chemical compounds to raise the melting point and change the structure of the sediment, and this is exactly what happens when add container compounds on magnesium, often when any compound containing magnesium is burned, it passes through the oxide layer It decomposes and tries to bind with oxygen to form magnesium oxide (MgO), which is inhibited by molten sodium Vanadyl Vanadates by the formation of magnesium compounds Magnesium Vanadate (MgxVyOZ) which melts at degrees higher than (C) 1000), and this degree, as it is known, is higher than the degrees Thermal heat formed in the combustion chambers of turbines and commercial boilers fuel, and magnesium oxide (MgO) is A qualified for this role [7, 8]. The surveyed studies showed that there is a significant effect for the used fuel on the power plant performance and gas turbine durability. Hence, the objective of the current review is to reveal the effect of heavy fuel utilization to operate gas turbine on the power plant performance. The review aims to present detailed information of the influence of fuel property on the combustion and generated power.

Heavy oil is one of the crude oil derivatives, which is formed when refining processes obtain crude oil, Table 1 shows the components of heavy and light crude oil and the composition of medium crude oil is listed in Table 2.

Table 1. Composition of heavy and light crude oil [9, 10]

	Percent of Total Crude	
	Light oil	Heavy oil
Normal paraffins (alkanes)	23.3	0.95
Branched chain alkanes	12.8	3.2
Cycloalkanes or naphthenes	41.0	19.2
Aromatic (mono-and Polly)	6.4	9.5
Naphtheno-aromatics or mixed	8.1	27.9
Hydrocarbons (include S		
compounds)		
Resins	8.4	23.1
Asphaltenes		
Total	100	100

Table 2. Composition of medium crude oil [9, 10]

	Carbon Number and Type	BP °C	Percent of Crude
Gasoline	C5-C10 a, ia	180	25
Kerosene	C11-C13 a, ia, ca, ar	180- 250	10
Gas oil	C14-C15 a, ia, ca, ar	250- 300	15
Light oil distillate	C18-C25 a, ia, ca, ar	300- 400	20
Lube oil distillate	C26-C35 a, ia, ca, ar	400- 500	10
Residue (fuel oil, etc.)	C36-C60 a, ia, ca, ar, r, as	500	20

a=alkanes,straight chain; ar= aromatics; ia= isoalkane, branched chain; r= resins; ca=cycloalkanes as= asphaltenes.

2. HEAVY OIL FUEL COMBUSTION

The use of liquid fuels occupies a large proportion of the total energy production in the world. Where the fuel is of two types, heavy fuel and light fuel that is easy to Combustion, Considering the use of light fuel oil, there is an urgent need for the development of heavy oil combustion Which about its use in engines does not burn completely and leads to more damage to metal parts such as corrosion and blockage of pipes, this necessitates devising effective ways to treat its combustion in an environmentally acceptable manner that does not harm the engines. In order to ensure the complete combustion of the fuel in the engines, more oxygen must be pumped, the fuel must be in the form of atomizer, and the fuel compartment must be of a high temperature and appropriate to ensure complete combustion [9].

3. CORROSION

Metal corrosion is defined as the chemical effect that occurs on them in different environments, which leads to their damage and destruction. Metals always tend to be in a more stable state in their nature. During high temperatures when burning heavy fuel oil, corrosion occurs in the form of oxides that form on metals, where ash pollution and corrosion are among the main problems when burning heavy oils. Steam boilers and gas turbines used in power plants [11, 12].

The severity of erosion is affected by several factors [13], including:

A- Components of the oil with its inorganic content Such as Vanadium and Sulfer and alkali metals.

B - The excess of combustion air and the placement of gas in the face of the pipe.

C- the interface temperature of the metal layer, which determines.

The following liquid phases occur:

1- Deposits of molten and semi-molten layer at high temperature.

2- Concentrated sulfuric acid.

3.1 Corrosion of the turbines

The phenomenon of corrosion that occurs in steam boilers and turbines (electricity production stations) is familiar to the workers in those places, and it occurs in all the metal parts of the boiler or turbine material due to the accidental outputs of the fuel used [14]. These by-products (pollutants) cause corrosion in the operating units of the turbines, which can be observed over time because the corrosion is a cumulative phenomenon and not instantaneous [15]. Where liquids and acids such as (hydrochloric acid, sulfur trioxide) are formed in the water unit, causing corrosion. The corrosion process may result in a decrease in temperature [16, 17].

Magnesium can be added in the form of small particles dispersed as oxide or carbonate or as oil dissolved in it (naphthalene or acetate) or in the form of an aqueous solution (for sulfates or chlorides) [4].

The use of Magnesium oxide additives is one of the important methods used to extend the life of the steel component of boiler tubes and turbine blades Gaseous fuels that use (residual fuel) because magnesium oxide has the ability to form vanadates) Stable ($Mg_3V_2O_8$) which remains solid at working temperature in steam boiler tubes and blades Gas turbines [18, 19].

$$3MgO + V_2O_5 \rightarrow Mg_3V_2O_8 \tag{1}$$

The compound $(Mg_3V_2O_8)$ does not depend on the amount of (MgO) when the ratio $(MgO: V_2O_5)$ is less than (1:3) and the reaction products contain $(MgO_3V_2O_5)$ and an increase of (V_2O_5) when the ratio is less than (1:3) and an increase in (V_2O_5) and an increase of MgO (when the ratio exceeds 1:3).

The compound (V_2O_5 : MgO) is affected by the appearance of (SO_3/SO_2) in the air from sulfur pollutants [16] As in the following chemical equation:

$$SO_2 + \rightarrow \frac{1}{2}O_2 SO_3$$
 (2)

And when SO₃ appears sufficiently, MgO reacts with sulfur and turns into (MgSO₄):

$$MgO + SO_3 \rightarrow MgSO_4$$
 (3)

The compound (MgSO₄) can then be reacted with (V_2O_5) to form the magnesium disulfide and ($V_2O_5.2MgO$) fused to the surface of boiler tubes and turbine blades [20].

$$MgSO_4 + V_2O_8 \rightarrow 2MgO.V_2O_5 + SO_3$$
(4)

Fluids cause erosion of the turbine wings and lead to a reduction in their rotation and thus efficiency over time, in addition to the corrosion of acidic liquids, which more affects the fuel combustion chamber (fuel saturators, fuel flow tubes, compressors) [21].



Figure 1. Corrosion in turbine blades

The sulfates (pollutants) that result from the use of fuel in engines interact with the material that makes up the engine equipment, especially the fuel injector. It works on corrosion, and this is what works on the rapid decomposition and corrosion of the metal [22] as Figure 1.

Corrosion is classified into two categories; type I Hot Corrosion Attack to Turbine Blade. This type of corrosion occurs in the turbine unit or boiler, which is one of the most dangerous types of corrosion. It is easy to know the occurrence of oxidation in the turbine unit, and it can be reduced by control it, because it includes first the interactions of metal oxygen. As the temperature increases, the frequency of oxidation increases, and the occurrence of corrosion due to oxidation can be reduced by manufacturing protective layers of oxide (chromium, silicon, aluminum) and these elements are known for their resistance to the corrosion that occurs to metals and this Type I occurs at a temperature range of 730 to 950°C [23, 24] as Figure 2.



Figure 2. Hot corrosion attack to turbine blade

Type II Hot Corrosion Attack to Turbine Blade Shank. This type of hot corrosion is one of the forms of rapid oxidation that occurs due to the chemical reaction between the components of the metal substance and the salts that are deposited on the surfaces of metals. Where this type of corrosion consists of several complex steps of a chemical reaction, which makes it difficult to know this type of corrosion, which is sodium sulfate as a basic element for this sediment and the severity of the corrosion increases with the increase of pollutants (sodium, potassium, vanadium, chlorine, sulfur, fluorine, lead) and this Type II occurs at a temperature range of 550 to 730°C [22, 25].

3.2 Mechanism of action of corrosion inhibitors

The development of rust on a metal surface is an electrochemical phenomenon that occurs due to the reaction of water and oxygen with the metal [26, 27]. This happens in the following three steps (Figure 3):

- 1. Oxidation of metal
- 2. Reduction reaction
- 3. Charge transfer from anode to cathode.

Heavy fuel contains relatively large amounts of vanadium, sodium and sulfur The combustion of which leads to the formation of most of the compounds of sodium sulfate and vanadium oxides, which when the temperature of the boiler tubes and turbines rises during their work, a reaction occurs for these materials and a series of compounds,(V₂O₅, Na₂O, SO₃) is formed where their melting points are relatively low and settle on the surfaces of turbines and boilers, This leads to the gradual dissolution of the components that make up the turbines and boilers, causing corrosion, which requires replacing them as soon as possible as in Figure 4.

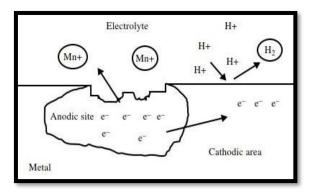


Figure 3. Electrochemical corrosion of metals

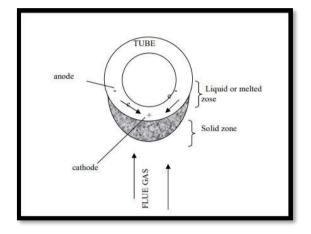


Figure 4. Hot corrosion [28]

Various methods have been used to prevent this corrosion known as hot ash Corrosion, including the method of using additives (for fuels, which work to form vanadates). It is stable at high melting points rather than the low-melting vanadium compounds (that usually appear) and this prevents the formation of the liquid phase at the operating temperature of the turbines and boiler [29, 30].

Shifler [31] explained the effect of some Additives such as calcium, magnesium and zinc compounds that work to form stable vanadate (3Metal Oxide: 1Vanadium Pentoxide).

Magnesium compound is the most important additive used to reduce the occurrence of corrosion by hot ash because it prevents Formation of sodium vanadate and vanadium sulfate with low melting points by forming magnesium vanadate (MgxVyOz), which melts at temperatures higher than 1000°C (that is, it raises the melting point Precipitations that range from 680°C (for the compound vanadium pentoxide) to 1100°C (for the compound) V₂O₅.MgO (so it is highly effective [7, 9].

That control corrosion Hot because of the use of poor or residual fuel depends on the formation of compounds containing solid vanadium and the formation of These compounds are affected by the appearance of (SO_3) [32].

The researcher Meier et al. [22] concluded that when injecting magnesium particles (as additives) It can generate several benefits for operating boilers, including reducing combustion radiation to about 80%, as well as reducing emissions Total particulate matter by 60% and metal corrosion reduction by 50%.

One of the unnoticed problems when adding magnesium compounds is that they usually cause an increase in pollutants,

sediment and increased melting point of the compounds formed.

Researchers such as Kumar et al. [33] (found through his research that the addition of magnesium compounds It improves combustion conditions and reduces the ignition time delay, as well as reducing sulfur trioxide (Sulphar) in the gas vapor to less than (5ppm).

Researchers Chernova [3] (they studied the effect of adding MgO on corrosion at degrees The high temperature, where they found that the (weight loss causing hot corrosion) to decrease when adding (MgO) to about a degree Equal to corrosion when kerosene is used as fuel in the combustion chambers of steam boilers.

3.3 Solutions of chemical problems

It is very difficult to prevent a certain degree of interaction between a mineral composition and high temperature gases, so the common term "Prevent" is not fully applicable, but rather is intended to reduce the degree of damage and reduce the degree of interaction and friction. There are many ways in which damage can be reduced, including:

1- Changing environmental conditions.

2- Change the material.

There are three basic ways of environmental conditions, they can be applied to reduce corrosion problems and these are: a. fuel wash

b. Addition of corrosion inhibitors

c- Changing the combustion state to reduce the reaction [34].

3.4 metals used to control high temperature corrosion by fuel additives

To control the corrosion caused by high temperatures, a special formula for fuel pumps is made, consisting of magnesium, silicon and chromium. This formula consists mainly of magnesium that resists vanadic by mixing with V_2O_5 at an appropriate Mg /V treatment ratio, magnesium ortho vanadate [3MgO.V₂O₅] It forms as ash when it reaches a high melting point of 1243 degrees. In addition, chromium is used to resist corrosion by sulfur, and it also reduces ash pollution by forming compounds that volatilize through turbines. Silicon is also used as an anti-corrosion reinforcement and ash disintegrator [35, 36].

Iron is added in the form of carboxylic acid salts in fuel oil, as it improves combustion. In addition, iron oxide is used to reduce smoke pollution at 50ppm [37].

4. EMISSIONS OF HEAVY FUEL OIL

International reports indicate that the demand for energy will increase by about 1.6 percent by the year 2030. This was confirmed by the International Energy Agency (Figure 5), which necessitates the search for renewable alternatives to energy sources and the improvement and treatment of some energy sources, including fossil fuels, whose derivatives are used in many production processes such as the use of fuel oil in electric power stations, whose use results in pollutants that are harmful to the mineral materials that make up the turbines and the environment surrounding [38].

There is an urgent need to use renewable energy, including reducing harmful emissions such as carbon dioxide, nitrogen oxides and gases.

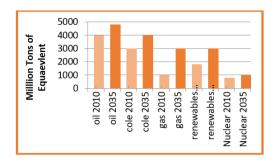


Figure 5. World primary energy demand by fuel [39]

Today, many researches focus on biomass and how to obtain fuel from it for the various purposes of life [40].

Gaseous pollutants are produced due to the incomplete combustion of the fuel, as in the case of complete combustion all carbon is converted into carbon dioxide gas and all sulfur is converted into sulfur dioxide gas. On the contrary, when combustion is incomplete, it will produce Pollutants, which are the main cause of reduced combustion due to lack or absence of oxygen [41].

4.1 Gas turbine emissions and health impact

This section can be divided into two parts:

A- Gas turbine emissions

Emissions from gas turbines are considered low when compared to gas emissions carbon dioxide, in addition, gasbased turbines do not operate in idle mode, unlike air-gas turbines, where CO_2 and NO_X emissions are very high in idle mode [42]. Table 3 indicates the most important gases emitted from the exhaust of gas turbines and what are their sources and effects on the environment.

Table 3. Emissions from fuel turbines [43]

	Typical	
The most important gases	Concentration	Emission source
important gases	(96 volume)	
(N ₂)	66 - 72	Inlet Air
(O ₂)	12-18	Inlet Air
(CO ₂)	1.5	Oxidation of Fuel
		Carbon
(H ₂ 0)	1.5	Oxidation of Fuel Hydrogen
	Typical	J a a B a
Minor Pollutants	Concentration (PPMV)	Emission source
		Oxidation of
(NO)	20 - 220	Atmosphere Nitrogen
		Oxidation of Fuel-
(NO ₂)	2 - 20	Bound Organic
		Nitrogen
(\mathbf{CO})	5-330	Incomplete Oxidation
(CO)	5- 550	of Fuel Carbon
		Oxidation of Fuel-
(SO ₂)	Trace-100	Bound Organic
		Sulphur
		Oxidation of Fuel-
(SO ₃)	Trace - 4	Bound Organic
		Sulphur
Unburned		Incomplete Oxidation
Hydrocarbons	5-330	of Fuel or
(UHC)		Intermediates
		Incomplete Oxidation
Particulate	Trace - 25	of Fuel or
Matter Smoke	er Smoke	Intermediates, Fuel
		Ash, Inlet Ingestion

B- The most prominent gas turbine emissions

Exhaust emissions include CO_2 , NOx, H_2O , and O_2 gases, where the proportion of these gases is estimated in percentages, and the only CO_2 gas responsible for the greenhouse effect is among those gases [44].

It is possible to calculate the proportions of these gases if the fuel components are known and that they are products of complete combustion. With regard to the second category, it is considered the most dangerous to human health, such as (PM) aerosols, unburned hydrocarbons and carbon monoxide gas.

Dioxide gas occupies the largest proportion of these emissions, estimated at 40% [44]. In the end, carbon dioxide is the product of combustion of fuel, and it can only be eliminated by improving the fuel or using a renewable alternative fuel [44, 45].

With the increasing global economic crisis and the exacerbation of global warming, there is an urgent need to find alternative sources of energy and less pollution [46].

Carbon monoxide gas obstructs the transport of oxygen in the blood through the formation of a complex of carboxy hemoglobin, which increases the heart's pumping of blood, which may result in problems that impede the work of the heart [47, 48].

Despite the harmful effects on health caused by hydrocarbons (UHCs), they participate in the formation of ozone, which protects the earth from harmful cosmic rays and One of the harmful emissions from gas turbines is nitrogen oxides [49].

5. CONCLUSION

The current review dedicated to investigate the effect of heavy fuel utilization in operating gas turbine on the power plant performance. The following conclusion can be addressed;

- The most prominent impact of the use of heavy fuel on the performance of power plants is the corrosion that affects the turbines and the metal parts that make up them, because heavy fuel contains vanadium and sulfur, and when the fuel burns, it results in the oxides of these elements (impurities) that lead over time to the corrosion of metal pieces and thus affect the overall plant efficiency.
- Corrosion occurs in the most important part of the turbines, which is the turbine wings, which are responsible for rotation and thus power generation, as acid fluids (pollutants) are deposited on them and lead to damage over time.
- There are several methods to prevent corrosion, including adding chemical compounds to the fuel before burning it in specific proportions, such as adding magnesium in the amount of 3:1 vanadium), which results in a stable compound.
- It is possible to add magnesium, silicon and chromium to heavy fuels, as magnesium mainly resists vanadic by mixing with V2O5, and chromium is used to resist sulfur corrosion, and it reduces ash pollution by forming compounds that volatilize through turbines. In addition, silicon is used as an anti-corrosion and ash disintegrator. Iron is added in the form of carboxylic acid salts in fuel oil, as it improves combustion. Additionally, iron oxide is used to reduce smoke pollution at 50ppm.
- The use of heavy fuels results in harmful emissions

such as nitrogen oxides, carbon dioxide and other compounds that contribute to global warming and climate change, so it is necessary to go to alternative sources of fuel in the future that do not affect the environment.

REFERENCES

- Fichera, M., Leonardi, R., Farina, C.A. (1987). Fuel ash corrosion and its prevention with MgO addition. Electrochimica Acta, 32(6): 955-960. https://doi.org/10.1016/0013-4686(87)87089-5
- [2] De Blas, L.J.M. (1998). Pollutant formation and interaction in the combustion of heavy liquid fuels. University of London, University College London (United Kingdom).
- [3] Solozhenko, V.L., Arkhangelsky, I.V., Kalashnikov, Y.A., Chernova, N.A. (1983). Isobaric thermoanalytical study of the decomposition process of interstitial graphite-Iron (III) chloride compounds. Journal of Thermal Analysis, 28: 147-153. https://doi.org/10.1007/BF02105286
- [4] Khadom, A.A. (2015). Effect of hot corrosion on boilers pipes in north Baghdad electric power plant station: Chemical. Diyala Journal of Engineering Sciences, 8(4): 776-784.
- [5] Hassan, K.S., Razooqi, A.I., Al-Nadawi, A.K. (2019). The effect of coating with nano oxide on pitting corrosion of gas turbines blade. In AIP Conference Proceedings, 2144(1): 040013 https://doi.org/10.1063/1.5123114
- [6] Lowden, P., Turcott, S., Perrin, M., Hastie, S. (2009). The role of metallurgical analysis in gas turbine maintenance. In 18th Symposium of the Industrial Application of Gas Turbines Committee Banff, Alberta, Canada, pp. 1-15.
- Khadom, A.A., Liu, H., Fadhil, A.A., Karim, A.M.E.A. (2016). Retardation of high-temperature fuel ash corrosion of fireside boiler tubes via nanoparticles. Oxidation of Metals, 86(5): 553-565. https://doi.org/10.1007/s11085-016-9652-x
- [8] Amiri Kerahroodi, M.S., Rahmani, K., Yousefi, M. (2018). The inhibitory effect of magnesium sulfonate as a fuel additive on hot corrosion of generating tubes of power plant boiler. Oxidation of Metals, 89(5): 565-588. https://doi.org/10.1007/s11085-017-9802-9
- [9] Barbooti, M.M., Al-Niaimi, S.A., Al-Sultani, K.F. (2012). Dynamic studies on the inhibitive action of magnesium stearate on hot corrosion in a kerosene fired Furnace. Material and Environmental Science, 3(4): 686-697.
- [10] Kerby, R.C., Wilson, J.R. (1973). Corrosion of metals by liquid vanadium pentoxide and the sodium vanadates. ASME Pap, (72-WA/CD-1): 36-42.
- [11] Baukal, C.E. (2003). Industrial burners handbook -Industrial combustion. https://doi.org/10.1201/9780203488805.ch10
- [12] Raja, V.S., Kain, V., Roychowdhury, S., Raj, B. (2018). Corrosion control for achieving sustainable development. Corrosion Engineering, Science and Technology, 53(sup1): 1-1. https://doi.org/10.1080/1478422X.2018.1438775
- [13] Singh, A., Ansari, K.R., Chauhan, D.S., Quraishi, M.A.,

Lgaz, H., Chung, I.M. (2020). Comprehensive investigation of steel corrosion inhibition at macro/micro level by ecofriendly green corrosion inhibitor in 15% HCl medium. Journal of Colloid and Interface Science, 560: 225-236. https://doi.org/10.1016/j.jcis.2019.10.040

- [14] Bornstein, N.S. (1996). Reviewing sulfidation corrosion—Yesterday and today. Jom, 48(11): 37-39. https://doi.org/10.1007/BF03223242
- [15] Duretthual, C., Morbioli, R., Steinmetz, P. (1986). Guide to the Control of High Temperature Corrosion and Protection of Gas Turbine Materials.
- [16] Salehnasab, B., Poursaeidi, E., Mortazavi, S.A., Farokhian, G.H. (2016). Hot corrosion failure in the first stage nozzle of a gas turbine engine. Engineering Failure Analysis, 60: 316-325. https://doi.org/10.1016/j.engfailanal.2015.11.057
- John, R.C., Pelton, A.D., Young, A.L., Thompson, W. T., Wright, I.G., Besmann, T.M. (2004). Assessing corrosion in oil refining and petrochemical processing. Materials Research, 7(1): 163-173. https://doi.org/10.1590/s1516-14392004000100022
- [18] Mohammed, Q.Y., Taher, S.R. (2018). Determination of Vanadium in crude oil and some petroleum products spectrophotometrically. Journal of Chemical and Pharmaceutical Sciences, 11(1): 300-335. https://doi.org/10.30558/jchps.20181101022
- [19] Kadhim, Z.D., Abdulrazzaq, M.A., AL-Shahrabalee, S.Q. (2018). Investigation the effect of Nd: YAG laser on the hardness and corrosion resistance of carbon steel AISI 1017. Association of Arab Universities Journal of Engineering Sciences, 25(5): 548-561.
- [20] Montero, X., Galetz, M.C. (2017). Coatings for boiler components exposed to vanadium-containing oil ash in oxidizing atmosphere. Oxidation of Metals, 87(5): 717-727. https://doi.org/10.1007/s11085-017-9744-2
- [21] McGuigan, P.T. (2004). Salt in the marine environment and the creation of a standard input for gas turbine air intake filtration systems. In Turbo Expo: Power for Land, Sea, and Air, 41723: 767-775. https://doi.org/10.1115/gt2004-53113
- [22] Meier, J.G., Hung, W.S.Y., Sood, V.M. (1986). Development and application of industrial gas turbines for medium-Btu gaseous fuels. Journal of Engineering for Gas Turbines and Power, 108(1): 182-190. https://doi.org/10.1115/1.3239869
- [23] Estrada, C.A. (2007). New technology used in gas turbine blade materials. Scientia et Technica, 13(36): 297-301. https://doi.org/10.22517/23447214.5037
- [24] Neff, R.A., Katz, G.B., Nagaraj, B., Tarvin, R. (2004). Metallurgical analysis of rainbow rotor coatings: Analysis of fleet blades. In Turbo Expo: Power for Land, Sea, and Air, 41707: 1801-1811. https://doi.org/10.1115/gt2004-53461
- [25] Rapp, R.A. (1990). Hot corrosion of materials. Pure and Applied Chemistry, 62(1): 113-122. https://doi.org/10.1351/pac199062010113
- [26] Stringer, J. (1993). High temperature corrosion in practical systems. Le Journal de Physique IV, 3(C9): C9-43. https://doi.org/10.1051/jp4:1993903
- [27] Srivastava, S.P., Hancsok, J. (2014). Fuels and Fuel-Additives. John Wiley & Sons.
- [28] McCracken, J.M., Donovan, B.R., White, T.J. (2020). Materials as machines. Advanced Materials, 32(20): 1906564. https://doi.org/10.1002/adma.201906564

- [29] De Seranno, T., Lambrechts, E., Verliefde, A.R.D., Depover, T., Verbeken, K. (2021). Mechanistic interpretation on acidic stress-corrosion cracking of NiCrMoV steam turbine steel. Materials Science and Engineering: A, 802: 140433. https://doi.org/10.1016/j.msea.2020.140433
- [30] Ashour, M.K., Elwardany, A.E. (2020). Addition of two kerosene-based fuels to diesel-biodiesel fuel: Effect on combustion, performance and emissions characteristics of CI engine. Fuel, 269: 117473. https://doi.org/10.1016/j.fuel.2020.117473
- [31] Shifler, D.A. (2017). The increasing complexity of hot corrosion. In Turbo Expo: Power for Land, Sea, and Air, 50770: V001T25A010. https://doi.org/10.1115/GT2017-65281
- [32] Singh, G., Goyal, K., Bhatia, R. (2018). Hot corrosion studies of plasma-sprayed chromium oxide coatings on boiler tube steel at 850 C in simulated boiler environment. Iranian Journal of Science and Technology, Transactions of Mechanical Engineering, 42(2): 149-159. https://doi.org/10.1007/s40997-017-0090-4
- [33] Kumar, S., Kumar, M., Handa, A. (2018). Combating hot corrosion of boiler tubes–A study. Engineering Failure Analysis, 94: 379-395. https://doi.org/10.1016/j.engfailanal.2018.08.004
- [34] Srikanth, S., Ravikumar, B., Das, S.K., Gopalakrishna, K., Nandakumar, K., Vijayan, P. (2003). Analysis of failures in boiler tubes due to fireside corrosion in a waste heat recovery boiler. Engineering Failure Analysis, 10(1): 59-66. https://doi.org/10.1016/S1350-6307(02)00030-4
- [35] Emenike, C.O. (1992). Essentials of petroleum refinery corrosion control. Anti-Corrosion Methods and Materials. 39(10): 4-7. https://doi.org/10.1108/eb007313
- [36] Meher-Homji, C.B., Zachary, J., Bromley, A.F. (2010). Gas turbine fuels-system design, combustion, and operability. In Proceedings of the 39th turbomachinery symposium. Texas A&M University. Turbomachinery Laboratories.
- [37] Radcliff, A.S. (1987). Factors influencing gas turbine use and performance. Materials Science and Technology, 3(7): 554-561. https://doi.org/10.1080/02670836.1987.11782267
- [38] Mihailowitsch, M., Schatz, M., Vogt, D.M. (2018). Numerical investigations of an axial exhaust diffuser coupling the last stage of a generic gas turbine. GT2018-75185, V02BT43A003. Proc. ASME Turbo Expo, 13 pages. https://doi.org/10.1115/GT2018-75185
- [39] Al-Mamoori, D.H., Aljanabi, M.H., Neda, O.M., Al-Tameemi, Z.H., Alobaidi, A.A. (2019). Evaluation of gas fuel and biofuel usage in turbine. Indonesian Journal of Electrical Engineering and Computer Science, 14(3): 1097-1104.

https://doi.org/10.11591/ijeecs.v14.i3.pp1097-1104

- [40] Eckardt, D., Rufli, P. (2002). Advanced gas turbine technology: ABB/BCC historical firsts. Journal of Engineering for Gas Turbines and Power, 124(3): 542-549. https://doi.org/10.1115/1.1470484
- [41] Di Blasio, G., Belgiorno, G., Beatrice, C. (2017). Effects on performances, emissions and particle size distributions of a dual fuel (methane-diesel) light-duty engine varying the compression ratio. Applied Energy, 204: 726-740. https://doi.org/10.1016/j.apenergy.2017.07.103
- [42] Report, A. (2012). Corporate overview. U. S.

Department of Energy. https://www.energy.gov/sites/default/files/DOE_Corpor ate_Overview-2012.pdf.

- [43] Kurniawan, J.S., Khardi, S. (2011). Comparison of methodologies estimating emissions of aircraft pollutants, environmental impact assessment around airports. Environmental Impact Assessment Review, 31(3): 240-252. https://doi.org/10.1016/j.eiar.2010.09.001
- [44] Huang, Y., Yang, V. (2009). Dynamics and stability of lean-premixed swirl-stabilized combustion. Progress in Energy and Combustion Science, 35(4): 293-364. https://doi.org/10.1016/j.pecs.2009.01.002
- [45] Beyersdorf, A., Anderson, B. (2009). An overview of the NASA alternative aviation fuel experiment (AAFEX). TAC-2 Proc, pp. 21-32.
- [46] Kurji, H., Valera-Medina, A., Okon, A., Chong, C.T. (2017). Combustion and emission performance of

CO₂/CH₄/biodiesel and CO₂/CH₄/diesel blends in a Swirl Burner Generator. Energy Procedia, 142: 154-159. https://doi.org/10.1016/j.egypro.2017.12.025

- [47] Sgouridis, S., Bonnefoy, P.A., Hansman, R.J. (2011). Air transportation in a carbon constrained world: Long-term dynamics of policies and strategies for mitigating the carbon footprint of commercial aviation. Transportation Research Part A: Policy and Practice, 45(10): 1077-1091. https://doi.org/10.1016/j.tra.2010.03.019
- [48] Pavri, R., Moore, G.D. (2001). Gas turbine emissions and control. Atlanta: GE Energy Services, 1: 1-20.
- [49] Andrews, G.E., Li, H., Wright, S. (2009). Particulate mass emissions from aircraft: A first order approximation method based on experience from diesel particulate mass emissions measurement. In Turbo Expo: Power for Land, Sea, and Air, 48838: 465-487. https://doi.org/10.1115/GT2009-59572