

Journal homepage: http://iieta.org/journals/rcma

Enhancement of Optical Properties in In₂O₃-Doped PVA/PEG Nanostructured Films for Optoelectronic Applications



Dhay Ali Sabur¹, Ahmed Hashim^{2*}, Aseel Hadi³, Majeed Ali Habeeb², Bahaa H. Rabee², Musaab Khudhur Mohammed²

¹ Department of Optics Techniques, Al-Mustaqbal University College, Babylon 51001, Iraq

² Department of Physics, College of Education for Pure Sciences, University of Babylon, Babylon 51002, Iraq
³ Department of Ceramic and Building Materials, College of Materials Engineering, University of Babylon, Babylon 51002, Iraq

Corresponding Author Email: pure.ahmed.hashim@uobabylon.edu.iq

Copyright: ©2023 IIETA. This article is published by IIETA and is licensed under the CC BY 4.0 license (http://creativecommons.org/licenses/by/4.0/).

https://doi.org/10.18280/rcma.330608	ABSTRACT
Received: 9 September 2023 Revised: 26 October 2023 Accepted: 28 November 2023 Available online: 26 December 2023	In this investigation, nanostructured films comprising polyvinyl alcohol (PVA)/polyethylene glycol (PEG) blended with indium oxide (In ₂ O ₃) nanoparticles were fabricated using a casting technique. The study focused on examining the impact of varying the ratios of PVA/PEG blend and In ₂ O ₃ nanoparticle content on the optical properties of these nanostructures. Optical assessments were conducted across a spectrum ranging from 220 nm to 820 nm. It was observed that an increase in In ₂ O ₃ nanoparticle concentration resulted in elevated absorbance levels in the PVA/PEG matrix, particularly within the ultraviolet spectrum, while simultaneously causing a decrease in transmittance. This effect was attributed to the interaction between the polymer matrix and the In ₂ O ₃ nanoparticles, leading to altered electronic and photonic interactions within the material. A notable reduction in the energy band gap was also recorded with increasing In ₂ O ₃ content, suggesting enhanced electron mobility and photon interaction within the nanostructures. These findings underscore the potential of In ₂ O ₃ -doped PVA/PEG films
<i>Keywords:</i> nanostructures, indium oxide, optical properties, polyvinyl alcohol, polyethylene glycol, optoelectronic applications	

in optoelectronic applications, particularly in fields requiring controlled optical properties such as photonics and advanced optical systems. The improved optical parameters, specifically in terms of absorbance and band gap manipulation, highlight the versatility of these nanostructures in various optoelectronic applications.

1. INTRODUCTION

Nanocomposite films, characterized by a polymer matrix, have emerged as materials of significant interest across various scientific disciplines. Their notable properties encompass a range of attributes including optical, magnetic, thermal, electrical, and mechanical aspects. Recent advancements have focused on the development and properties of these nanocomposite-based polymer films, particularly for their application in light-stable color filters, solar cells, and optical sensors [1]. The composite materials, especially those incorporating a polymer matrix, have been extensively explored for electrical applications due to their flexible nature and ease of fabrication [2, 3].

Recent advancements in the field of material science have witnessed a significant surge in the development of polymerbased composites. These materials have been extensively explored due to their versatility, cost-effectiveness, and ease of fabrication. Polymers, traditionally seen as inexpensive and easily malleable materials, have found widespread applications, particularly in the realm of composites. The integration of polymer matrices with ceramic additives has led to composites that exhibit enhanced reflectivity, proving beneficial in various electrical and electronic applications. Such composites have been employed in diverse domains, including the manufacturing of angular acceleration accelerometers, integrated decoupling capacitors, acoustic emission sensors, and electronic packaging. Organic polymers are prized for their ease of shaping, flexibility, durability, and lightweight nature. In contrast, ceramics are renowned for their exceptional optical, mechanical, and thermal resistance properties. In recent years, alongside metals and alloys, ceramic-polymer composites have emerged as a prominent class of high-performance engineering materials. The characteristics of these composites, such as the distribution of reinforcement or filler within the matrix and the adhesion phenomena between the filler and the matrix, are crucial in determining the final properties of the composite [4, 5].

Organic polymers are typically insulating, yet capable of accumulating electronic charge. Composites have become pivotal in contemporary material science due to their combination of desirable characteristics: lightweight, corrosion resistance, high fatigue strength, and ease of assembly. These materials find applications in the construction of aircraft, medical devices, spacecraft, and domestic buildings, providing extraordinary combinations of material properties [6]. PVA is recognized for its biocompatibility, biodegradability, and excellent barrier properties. Its versatility has led to its use in industries ranging from food to textiles, and as a carrier for drug delivery systems. PVA is known for its good physical properties, non-toxicity, and biodegradability [7-9]. PEG is similarly valued for its solubility in water and low toxicity, making it a preferred material in biotechnical applications [10]. Indium oxide (In₂O₃), a widely used n-type semiconductor with an energy gap of 3.6 eV, has garnered attention due to its unique optical, chemical, and electrical properties [11]. Nanocomposites have found applications across a broad spectrum of fields, including antibacterial [12-14], energy storage [15-18], electronics [19, 20], and as components in piezoelectric and sensor technologies [21-24]. This study delves into the fabrication of blend/In2O3 nanostructures and examines their optical characteristics for potential use in various optical fields.

2. MATERIALS AND METHODS

The casting procedure was used to create nanostructure films of PVA/PEG in varied ratios of In_2O_3 nanostructures. 1 g of polymers dissolved in distilled water (30 ml) yields a blend solution of PVA and PEG in a ratio of 70% PVA and 30% PEG. The In_2O_3 NPs were added to the mix solution (PVA/PEG) at 1%, 2%, and 3% concentrations. The optical properties of blend/In₂O₃ nanostructures films were evaluated using a Shimadzu UV-18000A spectrophotometer. Absorption coefficient, α is defined by the study [25]:

$$\alpha = 2.303(A / d) \tag{1}$$

where, A denotes to absorbance and d denotes to thickness.

The energy gap is determined by the study [26]:

$$(\alpha h \upsilon) = G \left(h \upsilon - E_g \right)^m \tag{2}$$

where, G represents a constant, hv represents the energy of photon, E_g denotes to band gap, m = 2 and 3 to transitions of allowed and forbidden. Refractive index(n) is given by the study [27]:

$$n = \frac{1 + \sqrt{R}}{1 - \sqrt{R}} \tag{3}$$

where, R is the reflectance.

The extinction coefficient (k) is determined by the study [28]:

$$k = \frac{\alpha \lambda}{4\pi} \tag{4}$$

where, λ is the wavelength.

The dielectric constant parts: real (ϵ_1), and imaginary (ϵ_2) are given by the study [29]:

$$\varepsilon_1 = n^2 - k^2 \tag{5}$$

$$\varepsilon_2 = 2nk \tag{6}$$

The optical conductivity (σ_{op}) is defined by the study [30].

$$\sigma_{op} = \frac{\alpha nc}{4\pi} \tag{7}$$

3. RESULTS AND DISCUSSION

A material's optical and electrical characteristics are intertwined; in electromagnetic theory, for instance, the high frequency permittivity and the optical refractive index, n, are associated. The absorption of optical light occurs through electron rearrangements within molecules, particularly in the visible and ultraviolet range, as well as by the activation of bond vibrations in the infrared range. Scattering events [31] have a significant impact on optical properties. Given that the polymer materials possess microstructural features that align with the size of optical wavelengths, the phenomenon of light scattering serves as a clear manifestation of optical diffraction processes [32]. The majority of polymers lack color due to the fact that only a small fraction of pure polymers have the ability to absorb photons within the visual range, which spans from around 380 to 760 nm [33]. Their brownish appearance in reflected light is due to their significant absorption of blue light. Chromophores are organic compounds with aromatic rings or alternating double and single covalent bonds. At frequencies corresponding to the excitation energy of the bonding electrons, they absorb light. To add pigments or dyes to polymer materials in order to give them a certain hue. The hues of solid polymers can be fully identified by analyzing their spectra, either through transmission or reflection if applicable [34]. While certain polymers may not absorb light within the visible spectrum, it is widely understood that they do exhibit significant light absorption at specific infrared frequencies. Infrared spectroscopy is a highly effective technique for analyzing polymers, enabling the straightforward identification of polymer compounds with unknown composition using small samples. The molecular structure of a polymer determines its infrared spectrum, which can be characterized by either transmission or reflectance [35].

Figure 1 depicts the absorption of films made from PVA/PEG/In₂O₃ nanostructures. The absorption intensity of the PVA/PEG increases with an increase in the content of In₂O₃ NPs. This is attributed to the higher density of charge carriers, resulting in higher absorbance values [36, 37]. Consequently, the transmittance decreases, as illustrated in Figure 2. Furthermore, when the wavelength of photons rises, the absorbance falls and the transmittance increases. The PVA/PEG/In₂O₃ nanostructure films exhibit a significant level of absorption in the UV-spectrum. Understanding the absorption coefficient is helpful for determining the nature of a transition. Figure 3 illustrates the alpha (α) values of PVA/PEG/In₂O₃ nanostructure films. The Figure shows α values of 104 cm-1, which correspond to indirect transitions. The pristine sample exhibited a diminished absorbance coefficient, potentially attributable to its reduced crystallinity [38].

Figures 4 and 5 illustrate the energies gaps values of $PVA/PEG/In_2O_3$ nanostructures films of allowed and forbidden transitions. Because of the formation of levels in the band gap, the blend's Eg value lowers as the concentration of In_2O_3 NPs rises. Moreover, the noncrystalline phase of the composite polymer experiences local cross-linking [39-47].

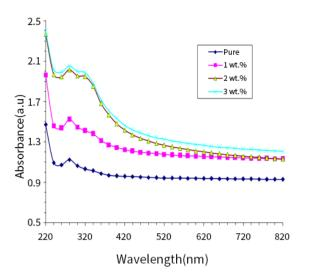


Figure 1. Absorption spectra of PVA/PEG/In₂O₃ nanostructures films

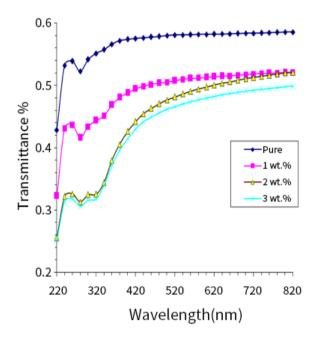


Figure 2. Transmission spectra of PVA/PEG/In₂O₃ nanostructures films

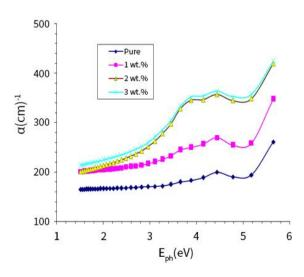


Figure 3. Values of α for PVA/PEG/In₂O₃ nanostructures films

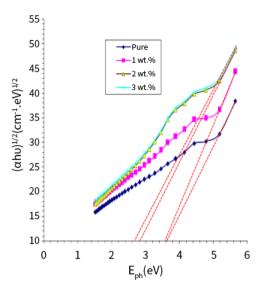


Figure 4. E_g values of PVA/PEG/In₂O₃ nanostructures of allowed transition

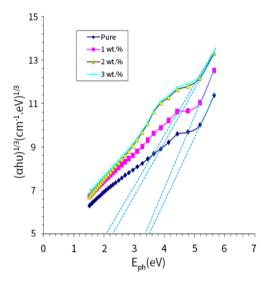


Figure 5. E_g values of PVA/PEG/In₂O₃ nanostructures of forbidden transition

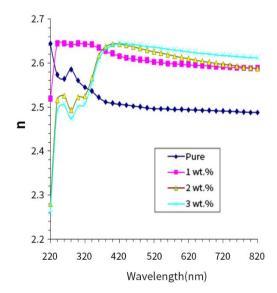


Figure 6. Refractive index performance of PVA/PEG/In₂O₃ nanostructures films

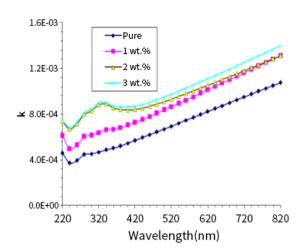


Figure 7. Extinction coefficient performance of PVA/PEG/In₂O₃ nanostructures films

The refractive index and extinction coefficient performances of blend/In₂O₃ nanostructures films are showed in Figures 6 and 7. The values of n and k of blend rise when the In₂O₃ NPs ratio increases, these behaviors due to rise in the density of films and α values [48-52].

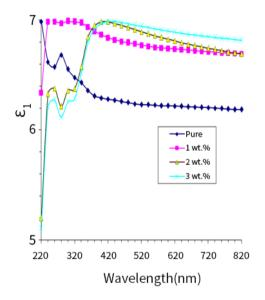


Figure 8. Variase of ε_1 of PVA/PEG/In₂O₃ nanostructures

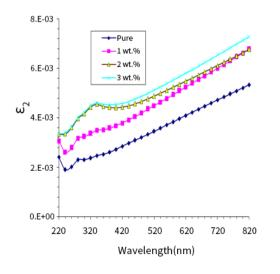


Figure 9. Behavior of ε_2 of PVA/PEG/In₂O₃ nanostructures

Figures 8 and 9 demonstrate the behaviors of real and imaginary parts of dielectric constant of PVA/PEG/In₂O₃ nanostructures films. From these figures, the values of ε_1 and ε_2 rise as the ratio of In₂O₃ NPs rises which relate to rise in the n and k values [53-58].

The influence of In_2O_3 NPs content on conductivity of blend/ In_2O_3 nanostructures films is represented in Figure 10. The σ_{op} value of PVA/PEG/ In_2O_3 nanostructures films rises with rise in the In_2O_3 NPs content and this behavior related to rise in the absorption and reduce in the energy gap [59-64].

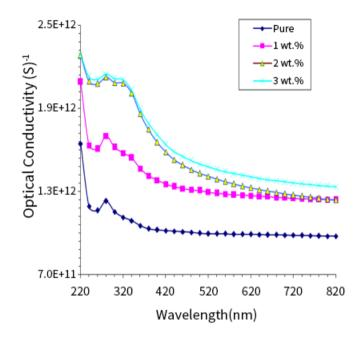


Figure 10. Influence of In₂O₃ NPs content on optical conductivity for PVA/PEG/In₂O₃ nanostructures

4. CONCLUSIONS

The goal of this research is to produce blend/In₂O₃ films and examine their optical characteristics for use in a variety of photonics and optical applications. The PVA/PEG/In₂O₃ films' optical characteristics were investigated at wavelengths between 220 and 820 nm. The findings showed that as the amount of In₂O₃ NPs increases, the transmittance decreases and the absorbance of PVA/PEG increases. With an increase in In₂O₃ NPs content, the band gap shrank. By including In₂O₃ NPs, the blend/In₂O₃ nanostructures' optical properties are enhanced. The optical character results demonstrated the potential use of blend/In₂O₃ nanostructures in many photonics and optics domains.

REFERENCES

- Henaish, A.M.A., Abouhaswa, A.S. (2020). Effect of WO 3 nanoparticle doping on the physical properties of PVC polymer. Bulletin of Materials Science, 43(1): 149. https://doi.org/10.1007/s12034-020-02109-3
- [2] Atta, A., Abdelhamied, M.M., Abdelreheem, A.M., M.R. (2021).Flexible Berber, methyl cellulose/polyaniline/silver composite films with enhanced linear and nonlinear optical properties. 1225. Polymers, 13(8): https://doi.org/10.3390/polym13081225

- [3] Habbeb, M.A., Hashim, A., AbidAli, A.R.K. (2011). The dielectric properties for (PMMA-LiF) composites. European Journal of Scientific Research, 61(3): 367-371.
- [4] Abduljalil, H., Hashim, A., Jewad, A. (2011). The effect of addition titanium dioxide on electrical properties of poly-methyl methacrylate. European Journal of Scientific Research, 63(2): 231-235.
- [5] Al-Ramadhan, Z., Algidsawi, A.J.K., Hashim, A. (2011). The DC electrical properties of (PVC - Al2O3) composites. In AIP Conference Proceedings, 1400(1): 180-185. https://doi.org/10.1063/1.3663109
- [6] Nivrtirao, E. (2017). Dielectric properties of Amla Pod Powder and its polymer composites of Poly Vinyl Alcohol, International Journal of Advance Research in Science and Engineering, 6(1): pp.724-733. http://ijarse.com/images/fullpdf/1485446716_D553ijars e.pdf.
- [7] Zamanian, M., Sadrnia, H., Khojastehpour, M., Hosseini, F., Thibault, J. (2021). Effect of TiO2 nanoparticles on barrier and mechanical properties of PVA films. Journal of Membrane Science and Research, 7(2): 67-73. https://doi.org/10.22079/jmsr.2020.112911.1283
- [8] Hashim, A., Abduljalil, H., Ahmed, H. (2020). Fabrication and characterization of (PVA-TiO2) 1x/SiCx nanocomposites for biomedical applications. Egyptian Journal of Chemistry, 63(1): 71-83. https://doi.org/10.21608/EJCHEM.2019.10712.1695
- [9] Hashim, A., Abduljalil, H., Ahmed, H. (2019). Analysis of optical, electronic and spectroscopic properties of (Biopolymer-SiC) nanocomposites for electronics applications, Egyptian Journal of Chemistry, 62(9): 1659-1672.

https://doi.org/10.21608/EJCHEM.2019.7154.1590

- [10] Heiba, Z.K., Mohamed, M.B., Ahmed, S.I. (2022). Exploring the physical properties of PVA/PEG polymeric material upon doping with nano gadolinium oxide. Alexandria Engineering Journal, 61(5): 3375-3383. https://doi.org/10.1016/j.aej.2021.08.051
- [11] Jothibas, M., Manoharan, C., Johnson Jeyakumar, S., Praveen, P. (2015). Study on structural and optical behaviors of In₂O₃ nanocrystals as potential candidate for optoelectronic devices. Journal of Materials Science: Materials in Electronics, 26: 9600-9606. https://doi.org/10.1007/s10854-015-3623-x
- [12] Kadhim, K.J., Agool, I.R., Hashim, A. (2017). Effect of zirconium oxide nanoparticles on dielectric properties of (PVA-PEG-PVP) blend for medical application. Journal of Advanced Physics, 6(2): 187-190. https://doi.org/10.1166/jap.2017.1313
- [13] Kadhim, K.J., Agool, I.R., Hashim, A. (2016). Synthesis of (PVA-PEG-PVP-TiO₂) nanocomposites for antibacterial application. Materials Focus, 5(5): 436-439. https://doi.org/10.1166/mat.2016.1371
- [14] Al-Garah, N.H., Rashid, F.L., Hadi, A., Hashim, A. (2018). Synthesis and characterization of novel (organic– inorganic) nanofluids for antibacterial, antifungal and heat transfer applications. Journal of Bionanoscience, 12(3): 336-340. https://doi.org/10.1166/jbns.2018.1538
- [15] Rashid, F.L., Talib, S.M., Hadi, A., Hashim, A. (2018). Novel of thermal energy storage and release: Water/(SnO₂-TaC) and water/(SnO₂-SiC) nanofluids for environmental applications. In IOP Conference Series: Materials Science and Engineering, 454(1): 012113. https://doi.org/10.1088/1757-899X/454/1/012113

- [16] Hadi, A., Rashid, F.L., Hussein, H.Q., Hashim, A. (2019). Novel of water with (CeO2-WC) and (SiC-WC) nanoparticles systems for energy storage and release applications. In IOP Conference Series: Materials Science and Engineering, 518(3): 032059. https://doi.org/10.1088/1757-899X/518/3/032059
- [17] Agool, I.R., Kadhim, K.J., Hashim, A. (2016). Preparation of (polyvinyl alcohol–polyethylene glycol– polyvinyl pyrrolidinone–titanium oxide nanoparticles) nanocomposites: Electrical properties for energy storage and release. International Journal of Plastics Technology, 20: 121-127. https://doi.org/10.1007/s12588-016-9144-5
- [18] Hashim, A., Hadi, A. (2017). synthesis and characterization of novel piezoelectric and energy storage nanocomposites: Biodegradable materials– magnesium oxide nanoparticles. Ukrainian Journal of Physics, 62(12): 1050-1056.
- [19] Hazim, A., Abduljalil, H.M., Hashim, A. (2021). First principles calculations of electronic, structural and optical properties of (PMMA–ZrO₂–au) and (PMMA– Al₂O₃–au) nanocomposites for optoelectronics applications. Transactions on Electrical and Electronic Materials, 22: 185-203. https://doi.org/10.1007/s42341-020-00224-w
- [20] Ahmed, H., Hashim, A. (2021). Structural, optical and electronic properties of silicon carbide doped PVA/NiO for low cost electronics applications. Silicon, 13(5): 1509-1518. https://doi.org/10.1007/s12633-020-00543w
- [21] Hashim, A., Hadi, A. (2017). Synthesis and characterization of (MgO-Y2O3-CuO) nanocomposites for novel humidity sensor application. Sensor Letters, 15(10): 858-861. https://doi.org/10.1166/sl.2017.3900
- [22] Mohaisen, A., Hamad, Z. (2019). Fabrication and characterization of polymer blend doped with metal carbide nanoparticles for humidity sensors. Journal of Nanostructures, 9(2): 340-348. https://doi.org/10.22052/JNS.2019.02.016
- [23] Hashim, A., Hadi, Q. (2017). Novel of (niobium carbide/polymer blend) nanocomposites: Fabrication and characterization for pressure sensors. Sensor Letters, 15(11): 951-953. https://doi.org/10.1166/sl.2017.3892
- [24] Hashim, A., Hadi, A. (2017). A novel piezoelectric materials prepared from (carboxymethyl cellulose-starch) blend-metal oxide nanocomposites. Sensor Letters, 15(12): 1019-1022. https://doi.org/10.1166/sl.2017.3910
- [25] Farea, M.O., Abdelghany, A.M., Oraby, A.H. (2020). Optical and dielectric characteristics of polyethylene oxide/sodium alginate-modified gold nanocomposites. RSC Advances, 10(62): 37621-37630. https://doi.org/10.1039/D0RA07601E
- [26] Abdel-Baset, T., Elzayat, M., Mahrous, S. (2016). Characterization and optical and dielectric properties of polyvinyl chloride/silica nanocomposites films. International Journal of Polymer Science, 2016. https://doi.org/10.1155/2016/1707018
- [27] Agarwal, S., Saraswat, Y.K., Saraswat, V.K. (2016). Study of optical constants of ZnO dispersed PC/PMMA blend nanocomposites. Open Physics Journal, 3(1). http://dx.doi.org/10.2174/1874843001603010063
- [28] Mahfoudh, N., Karoui, K., BenRhaiem, A. (2021). Optical studies and dielectric response of [DMA] 2 MCl 4 (M= Zn and Co) and [DMA] 2 ZnBr 4. RSC advances, 11(40): 24526-24535.

https://doi.org/10.1039/D1RA03652A

- [29] Alsaad, A., Al Dairy, A.R., Ahmad, A., Qattan, I.A., Al Fawares, S., Al-Bataineh, Q. (2021). Synthesis and characterization of polymeric (PMMA-PVA) hybrid thin films doped with TiO2 nanoparticles using dip-coating technique. Crystals, 11(2): 99. https://doi.org/10.3390/cryst11020099
- [30] Al-Shawabkeh, A.F., Elimat, Z.M., Abushgair, K.N. (2023). Effect of non-annealed and annealed ZnO on the optical properties of PVC/ZnO nanocomposite films. Journal of Thermoplastic Composite Materials, 36(3): 899-915. https://doi.org/10.1177/08927057211038631
- [31] Paschotta, R. (2019). RP photonics consulting GmbHtechnical consulting on laser technology.
- [32] Elkomy, G.M., Mousa, S.M., Mostafa, H.A. (2016). Structural and optical properties of pure PVA/PPY and cobalt chloride doped PVA/PPY films. Arabian Journal of Chemistry, 9: \$1786-\$1792. https://doi.org/10.1016/j.arabjc.2012.04.037
- [33] Hakim, H., Hashim, A., Abdul-Hafidh, G., Alyaa, H.A., Mohammed, S. (2013). Study the optical properties of Polyvinylpyrrolidone (PVP) doped with KBr. European Scientific Journal, 3: 132-137.
- [34] Hall, C. (1981). Electrical and Optical Properties. In Polymer Materials, Springer, pp. 92-112. https://doi.org/10.1007/978-1-349-10187-0_4
- [35] Hossain, S. (2019). Optical properties of polymers and their applications. MS thesis, 1685. https://digitalcommons.njit.edu/theses/1685
- [36] Rashid, F.L., Hashim, A., Habeeb, M.A., Salman, S.R., Ahmed, H. (2013). Preparation of (PS-PMMA) copolymer and study the effect of Sodium Fluoride on its optical properties. Science & Technology, 3(7): 55-58.
- [37] Hashim, A., Hamad, Z. (2020). Lower cost and higher UV-absorption of polyvinyl alcohol/silica nanocomposites for potential applications. Egyptian Journal of Chemistry, 63(2): 461-470. https://doi.org/10.21608/EJCHEM.2019.7264.1593
- [38] Jasim, F.A., Lafta, F., Hashim, A., Ali, M., Hadi, A.G. (2013). Characterization of palm fronds-polystyrene composites. Journal of Engineering and Applied Sciences, 10: 39-43.
- [39] Hashim, A., Habeeb, M.A., Hadi, A., Jebur, Q.M., Hadi, W. (2017). Fabrication of novel (PVA-PEG-CMC-Fe3O4) magnetic nanocomposites for piezoelectric applications. Sensor Letters, 15(12): 998-1002. https://doi.org/10.1166/sl.2017.3935
- [40] Hashim, A., Habeeb, M.A., Khalaf, A., Hadi, A. (2017). Fabrication of (PVA-PAA) blend-extracts of plants biocomposites and studying their structural, electrical and optical properties for humidity sensors applications. Sensor Letters, 15(7): 589-596. https://doi.org/10.1166/sl.2017.3856
- [41] Jebur, Q. M., Hashim, A., Habeeb, M.A. (2019). Structural, electrical and optical properties for (polyvinyl alcohol-polyethylene oxide-magnesium oxide) nanocomposites for optoelectronics applications. Transactions on Electrical and Electronic Materials, 20(4): 334-343. https://doi.org/10.1007/s42341-019-00121-x
- [42] Agool, I.R., Kadhim, K.J., Hashim, A. (2017). Fabrication of new nanocomposites:(PVA-PEG-PVP) blend-zirconium oxide nanoparticles) for humidity sensors. International Journal of Plastics Technology, 21:

397-403. https://doi.org/10.1007/s12588-017-9192-5

- [43] Hashim, A., Habeeb, M.A. (2019). Synthesis and characterization of polymer blend-CoFe2O4 nanoparticles as a humidity sensors for different temperatures. Transactions on Electrical and Electronic Materials, 20: 107-112. https://doi.org/10.1007/s42341-018-0081-1
- [44] Hashim, A., Habeeb, M.A., Hadi, A. (2017). Synthesis of novel polyvinyl alcohol-starch-copper oxide nanocomposites for humidity sensors applications with different temperatures. Sensor Letters, 15(9): 758-761. https://doi.org/10.1166/sl.2017.3876
- [45] Habeeb, M.A., Hashim, A., Hadi, A. (2017). Fabrication of new nanocomposites: CMC-PAA-PbO₂ nanoparticles for piezoelectric sensors and gamma radiation shielding applications. Sensor Letters, 15(9): 785-790. https://doi.org/10.1166/sl.2017.3877
- [46] Hadi, A., Hashim, A. (2017). Development of a new humidity sensor based on (carboxymethyl cellulose– starch) blend with copper oxide nanoparticles. Ukrainian Journal of Physics, 62(12): 1044-1049.
- [47] Ahmed, H., Hashim, A. (2021). Lightweight, flexible and high energies absorption property of PbO₂ doped polymer blend for various renewable approaches. Transactions on Electrical and Electronic Materials, 22: 335-345. https://doi.org/10.1007/s42341-020-00244-6
- [48] Jasim, F.A., Hashim, A., Hadi, A.G., Lafta, F., Salman, S.R., Ahmed, H. (2013). Preparation of (pomegranate peel-polystyrene) composites and study their optical properties. Research Journal of Applied Sciences, 18: 22-27.
- [49] Hashim, A., Jassim, A. (2017). Novel of (PVA-ST-PbO2) bio nanocomposites: Preparation and properties for humidity sensors and radiation shielding applications. Sensor Letters, 15(12): 1003-1009. https://doi.org/10.1166/sl.2017.3915
- [50] Hashim, A., Jassim, A. (2018). Novel of biodegradable polymers-inorganic nanoparticles: Structural, optical and electrical properties as humidity sensors and gamma radiation shielding for biological applications. Journal of Bionanoscience, 12(2): 170-176. https://doi.org/10.1166/jbns.2018.1518
- [51] Ahmed, H., Hashim, A., Abduljalil, H.M. (2020). Determination of optical parameters of films of PVA/TiO₂/SiC and PVA/MgO/SiC nanocomposites for optoelectronics and UV-detectors. Ukrainian Journal of Physics, 65(6): 533-533. https://doi.org/10.15407/ujpe65.6.533
- [52] Hashim, A., Al-Attiyah, K.H.H., Obaid, S.F. (2019). Fabrication of novel (biopolymer blend-lead oxide nanoparticles) nanocomposites: Structural and optical properties for low-cost nuclear radiation shielding. Ukrainian Journal of Physics, 64(2): 157-157. https://doi.org/10.15407/ujpe64.2.157
- [53] Rabee, B.H., Hashim, A. (2011). Synthesis and characterization of carbon nanotubes-polystyrene composites, European Journal of Scientific Research, 60(2): 247-254. https://scholar.google.com/citations?view_op=view_cita tion&hl=ar&user=M8HJDgoAAAAJ&cstart=20&pages ize=80&citation_for_view=M8HJDgoAAAAJ:d4tt_xEv 1X8C
- [54] Agool, I.R., Mohammed, F.S., Hashim, A. (2015). The effect of magnesium oxide nanoparticles on the optical

and dielectric properties of (PVA-PAA-PVP) blend. Advances in Environmental Biology, 9(11): 1-11.

- [55] Hadi, S., Hashim, A., Jewad, A. (2011). Optical properties of (PVA-LiF) composites. Australian Journal of Basic and Applied Sciences, 5(9): 2192-2195.
- [56] Jebur, Q., Hashim, A., Habeeb, M. (2020). Fabrication, structural and optical properties for (polyvinyl alcohol– polyethylene oxide–iron oxide) Nanocomposites. Egyptian Journal of Chemistry, 63(2): 611-623. https://doi.org/10.21608/ejchem.2019.10197.1669
- [57] Hashim, A. (2021). Enhanced morphological, optical and electronic characteristics of WC NPs doped PVP/PEO for flexible and lightweight optoelectronics applications. Optical and Quantum Electronics, 53(8): 478. https://doi.org/10.1007/s11082-021-03100-w
- [58] Al-Ammar, K., Hashim, A., Husaien, M. (2013). Synthesis and study of optical properties of (PMMA-CrCl₂) composites. Chemical Materials Engineering, 1(3): 85-87. https://doi.org/10.13189/cme.2013.010304
- [59] Hassan, D., Hashim, A. (2018). Structural and optical properties of (polystyrene–copper oxide) nanocomposites for biological applications. Journal of Bionanoscience, 12(3): 341-345. https://doi.org/10.1166/jbns.2018.1533
- [60] Hashim, A., Hamad, Z.S. (2018). Novel of (niobium

carbide-biopolymer blend) nanocomposites: Characterization for bioenvironmental applications. Journal of Bionanoscience, 12(4): 488-493. https://doi.org/10.1166/jbns.2018.1551

- [61] Hassan, D., Hashim, A. (2018). Preparation and studying the structural and optical properties of (Poly-Methyl Methacrylate–Lead Oxide) nanocomposites for bioenvironmental applications. Journal of Bionanoscience, 12(3): 346-349. https://doi.org/10.1166/jbns.2018.1537
- [62] Obaid, W.O., Hashim, A. (2022). Synthesis and augmented optical properties of PC/SiC/TaC hybrid nanostructures for potential and photonics fields. Silicon, 14(17): 11199-11207. https://doi.org/10.1007/s12633-022-01854-w
- [63] Gayitri, H.M., Al-Gunaid, M., Prakash, A.P.G. (2020). Optical, structural and thermal properties of hybrid PVA/CaAl2ZrO6 nanocomposite films. https://nopr.niscpr.res.in/handle/123456789/54861.
- [64] Kadham, A.J., Hassan, D., Mohammad, N., Ah-yasari, A.H. (2018). Fabrication of (polymer blend-magnesium oxide) nanoparticle and studying their optical properties for optoelectronic applications. Bulletin of Electrical Engineering and Informatics, 7(1): 28-34. https://doi.org/10.11591/eei.v7i1.839